

A New Technique for ECG Telemedicine Data Security and Privacy Using Digital Signature and XML Database

Md. MominReja¹, Sonia Corrava², UmmeSavmaBusra³

Department of CSE, Jahangir Nagar University, Savar, Dhaka¹ Faculty, Department of CSE, BRAC University, Dhaka² Department of CSE, Jahangir Nagar University, Savar, Dhaka³

Abstract: Security of telemedicine information is an uncompromising issue as this is a matter of life risk. Outdated security standards affect the overall efficiency of telemedicine system. Recent studies on latest telemedicine security research shows that only 61% proposed a solution and 20% of these tested the security solutions that they proposed. In this paper a new methodology is proposed for ECG telemedicine system using advance technology. In this new technique ECG data is digitally signed and stored in Sedna XML database before sending to doctor. Medical care is only provided by the physician only after successful data retrieval with valid authentication. Subsequently the proposed technique is tested with 30 sample ECG medical records and evaluated by comparing the results from both traditional and proposed new ECG telemedicine system with XML Digital Signature. Initial finding shows promising result; the new security scheme reduced the security risk to 3.33% only from 20%

Keywords: XML; Digital Signature; Sedna; Telemedicine; ECG; Pushmodel; XCA

I. **INTRODUCTION**

Security and protection of telemedicine data determines the The teledata have to be hashed first. The signer will overall success of telemedicine implementations. Accuracy encrypt the XML data with his private key including a of tele-healthcare depends on the security mechanism while public key. The receiver must have to get the public key to transferring tele data over internet with the use of decrypt the data. To ensure that the data is from the right information technology and Authentication, integrity and confidentiality of patient's data his private key and a public key. On the receiver end if the are often pointed out as key factors to be considered in receiver find that the data is authorized he will be medical information system [2].Recent studies on latest telemedicine security research shows that only 61% proposed a solution and 20% of these tested the security solutions that they proposed [12].

In a telemedicine system the patient should be able to trust the system.Inaccurate telemedicine data as well as its resulting wrong interpretation increase the risk at patient side. Thus reliability is an important concern. Thus telemedicine systems should also be evaluated for perceptions of both patients and caregivers since they may be perceived as intrusive and ineffective [3],[4]. While several security challenges in telemedicine are common to all information-technology-based systems, there are unique questions that need further attention. Reliability and availability is a key issue, as many of these systems might be critical life-supporting systems. It is also important to maintain the usability of these systems without compromising the security [5].

Hence our main objective is to use cryptography technology for telemedicine data transformation through secured or unsecured channel. To make the data more secure 'Digital Signature' and XML database (Sedna) is used in our new and advanced telemedicine system: ECG.

telecommunication. party, the Certifying Authority will also sign the data with confirmed that it's a signed data.

> The remainder of the paper is organized as follows: section 2provides the rational of the study. The research Methodologyis described in section 3. Description of system structure is discussed in section 4. Section 5 provides the systemrequirement. ECG System with XML Digital Signature system design are discussed insection 6. Systems outcomes are described in section 7. System outcome and performance analysis are given in section 7 and section 8 respectively. Limitations of the system are explained in section 9 and finally the conclusion is drawn in section 10.

RATIONAL OF THE STUDY II.

Normally, communication is represented as a flow ofinformation from a source to a destination. However, withsecurity threats like interrupting, jamming, in personification, flooding, modification, virus [8]; it can take a new modified form.

Since telemedicine involves the use of internet toconnect patient and the health care givers, it makes itvulnerable to attacks and most of the network attacks arepossible on telemedicine data. The attacks can be grouped into two broad categories of active and passive attacks. Active



attacks involve attacker to engage inmodification, technology[9]. For this proposed system; here we have to interruption or fabrication of patient images and information use a medical toolkit, which is capable of measuring daily such as replay orretransmission toproduce an unauthorized health conditions of electrocardiogram (ECG), and this effect, modification of messageas well as Masquerade; pretends to be some other entity and denial of service Passive attacks are mainly where attacker merely eavesdrops and monitors a system performing its tasks and collecting information.

alteration or addition of information. Traffic analysis of information involves observing message patterns service to receiver end the data is retrieved and verified. And when valid users and release of message content which may be the receiver will receive this verified secure and carrying sensitive or confidential data read by an attacker. authenticated signal with showing the result, the doctors [2].

protection is by means of encryption. Encryption protects Signature contents particularly during transmission of data from This Internet-based scalable system integrates multiple sender to receiver. However, once it reaches a recipient and hospitals, mobile medical specialists and local mobile decrypted, the protection ends and the data can be copied units/clinics to form a large virtual enterprise. The current and redistributed without further complications [6],[7]. This is because the object loses its protection once it is model-patient's biomedical signals after parsed into XML decrypted. Consequently, mishandling of sensitive information cannot be prevented effectively by this traditional means. Study in [1],[8] confirms that using encryption is insufficient to protect the confidentiality of patient telemetry.

METHODOLOGY III.

It was an experimental research in design. At first we tested 30sample patient telemedicine data and test the output result in both traditional and out proposed new telemedicine system. The observed result of both output by expert physicians has lead us for the unmet need for security and privacy of ECG services by using Telemedicine technology. We have conducted experiment of our model in laboratory environment only. Fig. 1 shows the traditional ECG System model.

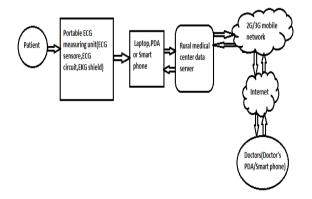


Fig.1. Traditional ECG System model without any data security mechanism[9]

IV. SYSTEM STRUCTURE

In this research, we attempted to design a secure telemedicine system, especially for tele-diagnosis, using XML Digital signature, medical toolkit and android/Java

digital signal is transferred to a receiving device (ECG Circuit) for signal processing and we use EKG shield for converting them as usable for 3G/2G network[9]. Then this digital signal or data will be used for laptop/ Android Phone by parsing (SAX parser) into XML document. The XML document will be signed with a digital Signature and This includes interception of information, though not will be stored in a Sedna XML database. Then it will be sent to another laptop/Android Phone using Internet. At the can diagnosis the disease.

One of the oldest and common tools available forms of data A. Proposed Model of ECG System with XML Digital

version of the telemedicine system is based on the push document are digitally signed with a private key and saved in the XML data base. Then the signed XML doc is sent to an appropriate doctor.

Health workers carry ECG circuit device for measuring ECG. These ECG circuit devices are connected with a Smartphone/Laptop/Notebook, which uploads the data into the local medical center database server (Sedna XML DB). The medical center sends the request through internet connection to the nearest available doctor. The signature is verified at the receiver end . The receivers have the public key to decrypt the data. After decrypting the signature a hashed value will be found. Now the provided data will be again hashed with the same algorithm and match with the previously found hashed value. If these two hash values are same then the doctor is confirmed that the data sent from medical center is not modified by any third party.

The doctor then makes an evaluation of the measured data and provides consultations by telephone/Internet.Fig.2 shows this new and advanced ECG System with XML Digital Signature.

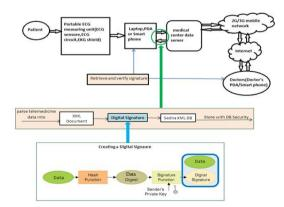


Fig.2.ECG System with XML Digital Signature



V. SYSTEM REQUIREMENT

For implementation, the system prerequisites are:

- 1) PortableECG measuring Units,
- 2) Local Medical Server,
- 3) LocalMedical Terminal,
- 4) Rural Medical Destination Terminal,
- 5) ECG Protocol Medical Data for Health Monitoring[9].

Tools used in this work for XML digital signature for ensuring the security and privacy of telemedicine data are XCA ,Java, Sedna API, Signature.

1)XCA: Is software to create certificate which obtains two essential data, a private key and a public key. They are generated as a key pair.

To sign the document the sender will sign the document with the private key retrieved from the certificate. After signing the document the document will be saved into database for distribution.

Obviously the certificate has to attach so that the receiving end can get the public key for verification.

2)Java: The jdk1.7.0 and jre7 is used to handle the full implementation of the system.

*3)SednaAPI:*For this Research the Java sedna-xmldb-api-261012 and sedna-xqj-api has been implemented here. Here we have introduced a much more simple database, Sedna, a XML based database.

This database is much simpler than MSSQL. Querying is also easier and you don't need to take care of the relation of different table .In a single table we can save information of several patient.

The basic structure of Sedna XML database stores the data in XML format. So the Database is simple a XML document [10].

4)Signature:XML Digital Signature is created by signing the XML doc get by the object of XMLDocument.

For this xml-security-1_5_3 API from Apache Software Foundation, Bouncy Castle Provider 15-134 API have been utilized. Major algorithms followed in this research are RSA and DSA:

*1)RSA(Rivest, Shamir, Adleman):*The signature schemes are defined in ANSI X9.31 - 1998 and in RSA PKCS #1 v2.1. Guidance for implementation can be found in FIPS 186-3 2006 (Digital Signature Standard (DSS)) is used to create digital certificate using XCA and to prepare a signed document.

2)Digital Signature Algorithm (DSA): This signature scheme is defined in FIPS 186-3(Digital Signature Standard (DSS)) is used to create/verify the document.

TABLE 1: PATIENT DATA/ECG ACQUISITION

DATA [9]						
ID	CONTENTS	LENGTH	VALUE(Parameter Data)			
1	Name	1-15	String			
2	Age	1-3	Number			
3	Weight	1-3	Number			
4	Height	1-3	Number			
5	Patient ID	1-5	Number			
6	Drugs	200	String			
7	Heart Rate	20	Alphanumeric			
8	Blood Pressure	30	Alphanumeric			
9	ETT(exercise tolerance text)	300	Alphanumeric			
10	Echo(2D & 3D mood) cardiac grapy	300	Alphanumeric			
11	Cardiac Angiogram	300	Alphanumeric			
12	Operational Mood	1	(Binary)[Basic(0), Emergency(1)]			
13	Cardiac Enzyme – <u>troponiu</u> I & CK.MB (<u>creatine kinase</u> , myocardial band)	300	Alphanumeric			
14	Medical Allergy or Drug Allergy	3-1000	(Binary) Byte Contents 1binary: set equal to 255 0-Unspecified, 1-Penicillin,100 others			
15	Food Allergy	3-1000	(Binary)			
16	SPO2(saturation of partial oxygen)	50	Alphanumeric			

TABLE 2: DATA OF GENERATE ECG SIGNAL [9]

ID	CONTENTS	VALUE(Parameter data)
1	Patient ID	Number
2	Voltage(Heart muscles generate different voltages)	Binary
3	Time(sec)	Time

VI. SYSTEM DESIGN

The proposed system is a push system and the user interface designed by Eclipse. For our system we have used only a few patients information with their ECG data .When the Medical Center Server finds new data (ECG) of a patient, then all the information will be parsed using SAX parser into an XML doc. Before that the medical center and doctor is provided the certificate which is issued by a CA (Certification Authority). The certificate is provided by a file path. From the file path the system is taking the private key and the corresponding public key. After creating Document doc, the doc is then signed using the private key. To create a digital signature, first the data is hashed, which is to be signed using a cryptographic hash function. One commonly used hash function is SHA-1, which produces a 160-bit hash value is used for this purpose. The next step is to sign the hash value using a signing DSA algorithm and the private key. The equation is[11]:

Hash the data = H(M)(1)Encrypt the hash of the data with private key =E(H(M))(2)Signature = Eprivatekey(H(M))

Signed data=E(H(M))+M(3)

here,Key Pair = {PrivateKey, PublicKey};Data = M;Hash = H;Encryption = E;

Last of all we get a signed XML doc. Now the Document and original data(signed data) is then send to the Sedna database using XQuery by using the XQJ API. The public key is attached with the doc so that the verifier can decrypt the signature. The doctor retrieves the doc from the Sedna using XQuery. As the public key is attached with the document, the verification will be done internally by using the public key and the same hash algorithm (DSA). If any changes occur in the signed XML document during data transmission the verifier will alert the doctor, that the signature is invalid. And if no changes have been occurred



by any third party the doctor will get the whole information of the patient data with a an alert that the If new patients are in database, doctor can see the total document is signed by the specific medical center. And the number of patient's details through the "teemed apps". next step equation is[11]:

Decrypt the hash of the data with public key = D(E(H(M)))+M=H(M)+M(4)

Hash the received original data =H(M)(5)Match outcome 4 and 5, H(M)=H(M)(6)Here,D=Decrypt.

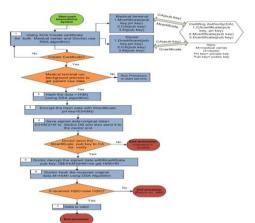


Fig.3. DFD diagram of ECG System with XML Digital Signature

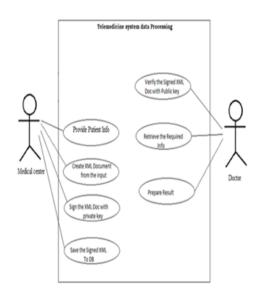


Fig.4.Use Case diagram of the ECG System with XML **Digital Signature**

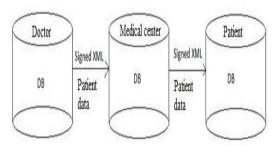


Figure 5: Transaction model of the ECG System with XML Sedna

VII. SYSTEM OUTCOME

Fig.6. Shows the patient details where at first stage Fig.6(a) shows the number of patients .Patient ECG acquisition data could beseen in next stage at Fig.6(b) and the last stage at Fig.6(c)shows the patient ECG curve. When doctor checks the patientit will be automatically removed from the queue. There is no chance to be attacked by the third party into this data as the data are digitally signed. The doctor can simply verify the document by using the public key that is attached with this document. Querying is also simpler in this case. The important thing is that all the user of this system as the doctoror the medical center, all has to get certificate from a certifying authority.

http://192.168.0.106/Te	leMed	Go	
Wel Patient ECG Patient ECC Result Patient in Queue	come to Rural Telemedicine System:EC	G	
Patient Identification Number 2	Patient Data Patient ECG Cher	200	ean Kedoard oar physical keyboard ta provide inge
Patient Identification Number: 2	Patient Data Patient ECG Chev	*D:0	

Fig.6(a).System screen shot of patient in queue



Fig.6(b).System screen shot of patient data

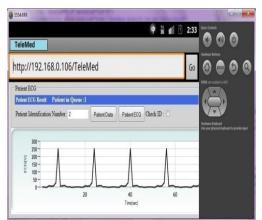


Fig. 6(c). System screen shot of patient ECG



PERFORMANCE ANALYSIS VIII

In this section, we analyze the performance of proposed backup data center. scheme. We have tested the security threat handling efficiency our proposed ECG System with 30 sample ECG medical records and compared the outputs from both Authors were supported by the Department of Computer traditional ECG telemedicine system and our proposed Science and Engineering, Jahangir nagar University, new ECG system with XML Digital Signature. Results are Savar, Dhaka, Bangladesh. shown in TABLE 3.

TABLE 3				
	Failure of security threat			
	handling			
Telemedicine	Out of 30			
System	sample ECG	0/		
	medical	%		
	records			
Traditional ECG				
Telemedicine				
System without any	6	20		
advanced security				
mechanism				
Proposed new ECG				
Telemedicine	1	3.33		
system with XML				
Digital Signature.				

IX. LIMITATIONS

For telemedicine data transmission in a secured way we used the XML Digital Signature and Sednadatabase. Still there are some scope for improvements and optimizations because of some limitations in the present system.XML databases may need to be restructured before data conversion. Following that, Digital Signatures are an additional cost which should be weighed against their potential security benefits. User training may be needed in the system installation stage which would increase the one-time implementation cost and time. Additionally, as with all computer-related applications, sooner or later there will be a hiccup in the system and someoneneed to troubleshoot it which may not always possible in rural locations.

CONCLUSION X.

A secure mobile telemedicine system for local medical center is network-based and distributed information system to connect local patients to medical specialists. Therefore, it indicates to consider data security and interoperability of telemedicine systems in remote area. Regarding device connectivity to the local medical server, the portable ECG measuring units have the advantage of being easily connected to a local terminal and that composed in the host medical server. The execution time of retrieving the data and verifying the signature is lower than the Traditional System[11]. To execute the medical data in Sedna using Digital Signature , takes only 3ms.However considering network connectivity between a local medical server and aremote data server, more sophisticated system architecture is required in terms of data formats and communication protocols. Our future concentration will be on trying to minimize the risks and

to develop an improved, optimized architecture with

ACKNOWLEDEMENT

REFERENCES

- Salajegheh, "Home [1]. M. Molina, A., & Fu, Κ Telemedicine:Encryption Is Not Enough.", Journal Of Medical Devices, 3, 2009.
- [2]. R. F. Olanrewaju, Nor'ashikin Bte. Ali, Othman Khalifa, Azizah AbdManaf, "ICT in Telemedicine: Conquering Privacy and Security Issues In Health CareServices'
- [3]. Natalie Armstrong, John Powell, Hilary Hearnshaw, Jeremy Dale "Design of a trial of Internet-based self-management for diabetes "Journal of Telemedicine and Telecare, 2007;13 Suppl 1:1–2.
- [4]. Barlow J, Singh D, Bayer S, Curry R.," A systematic review of the benefits of home telecare for frail elderly people and those with long-term conditions." Journal of Telemedicine and Telecare. 2007;13(4):172-9.
- [5]. Anastasios Fragopoulos, John Gialelis and Dimitrios Serpanos,"Security for Framework Pervasive Healthcare Architectures Utilizing MPEG 21 IPMP Components", International Journal of Telemedicine and Applications. 2009;2009:461560.
- [6]. C. Busch, F. Graf., S. Wolthusen, and A. Zeidler, "A System ForIntellectual Property Protection". Fraunhofer Institute, 4th World Multiconference on Systemics, Cybernetics and Informatics 2000.
- [7]. R.F. Olanrewaju, O.O. Khalifa A. Abdalla and A.A Aburas,"Damageless Digital Watermarking Using Complex-ValuedArtificial Neural Network", Journal of Information &Communication Technology, Vol 9, pp.111-137, 2010, ISSN 1675-414X
- J. Zain, and M. Clarke, "Security In Telemedicine: Issues [8]. InWatermarking Medical Images", 3rd International Conference:Sciences of Electronic, Technologies of International and Telecommunications.March 27-31,2005,Tunisia
- UmmeSaymaBusra, Mohammad ZahidurRahman, "Mobile Phone [9]. Based Telemedicine Service for RuralBangladesh: ECG", in Proc. of IEEE Intl. Conf. on Computer and InformationTechnology (ICCIT),p.203-208,March 8-10, 2014,khulna, Bangladesh.
- [10]. Maxim Grinev, AndreyFomichev, Sergey Kuznetsov, "Sedna: A Native XML DBMS", Institute for System Programming of the Russian Academy of Sciences B. Kommunisticheskaya, 25, Moscow 109004, Russia, 2004.
- [11]. Md. Momin Reja, "XML Digital Signture with Sedna", MSc. thesis, Dept of CSE, Jahangirnagor University, 2013
- [12]. Vaibhav Garg, Jeffrey Brewer, "Telemedicine Security: A Systematic Review", Journal of Diabetes Science and Technology, Vol 5(3), 2011 May; 5(3): 768-777. Published online 2011 May 1